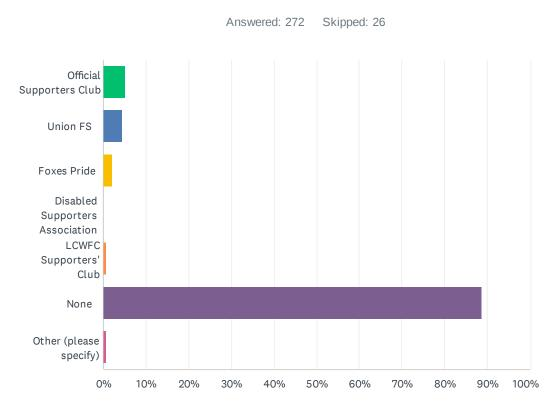


#### Q1 Please indicate your supporter status with LCFC.

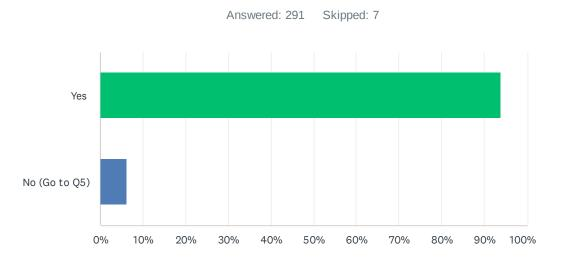
ANSWER CHOICES	RESPONS	SES
I am a Men's Team season ticket holder	67.45%	201
I am a LCFC Member	14.09%	42
I attend matches occasionally when general sale tickets are available	12.75%	38
I am a Men's and Women's Team season ticket holder	1.01%	3
I am a Women's Team season ticket holder	2.01%	6
I only follow LCWFC (please go to Q11)	0.00%	0
I never attend matches but follow LCFC via TV and radio broadcasts and other media (please go to Q11)	2.68%	8
TOTAL		298

#### Q2 Are you a member of any of the following LCFC supporter groups. Please SELECT ALL that apply



ANSWER CHOICES	RESPONSES	
Official Supporters Club	5.15%	14
Union FS	4.41%	12
Foxes Pride	2.21%	6
Disabled Supporters Association	0.00%	0
LCWFC Supporters' Club	0.74%	2
None	88.60%	241
Other (please specify)	0.74%	2
Total Respondents: 272		

#### Q3 Did you attend a Home LCFC men's game last season?



ANSWER CHOICES	RESPONSES	
Yes	93.81%	273
No (Go to Q5)	6.19%	18
TOTAL		291

#### Q4 If you attended a Home Men's game last season, on a scale of 1 to 5 where 1 is 'poor' and 5 is 'excellent', rate your Home match day experience.

Answered: 268 Skipped: 30





	1	2	3	4	5	TOTAL	WEIGHTED AVERAGE	
☆	4.85% 13	16.42% 44	38.81% 104	35.07% 94	4.85% 13	268		3.19

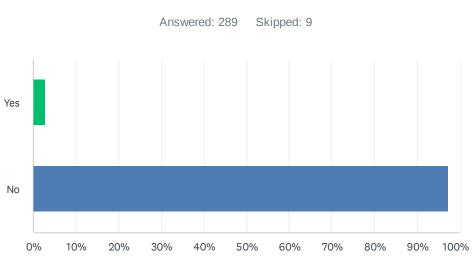
Q5 When you attended a Home game last season, on a scale of 1 to 5 where 1 is 'poor' and 5 is 'excellent', how would you rate the atmosphere at the KP last season?

Answered: 277 Skipped: 21





	1	2	3	4	5	TOTAL	WEIGHTED AVERAGE	
☆	12.27% 34	31.05% 86	40.79% 113	13.00% 36	2.89% 8	277		2.63

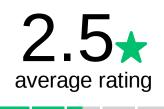


Q6 Are you a supporter with a Disability?	Q6 Are you a	supporter	with a	<b>Disability?</b>
---	--------------	-----------	--------	--------------------

ANSWER CHOICES	RESPONSES	
Yes	2.77%	8
No	97.23%	281
TOTAL		289

# Q7 If you have a disability, on a Scale of 1 to 5 where 1 is 'poor' and 5 is 'excellent', rate your experience of the Club catering for your specific needs.

Answered: 17 Skipped: 281





	1	2	3	4	5	TOTAL	WEIGHTED AVERAGE	
☆	41.18% 7	11.76% 2	23.53% 4	5.88% 1	17.65% 3	17		2.47

# Q8 If you used the food and drink concessions at the King Power last season, on a Scale of 1 to 5 where 1 is 'poor' and 5 is 'excellent', rate your catering experience.

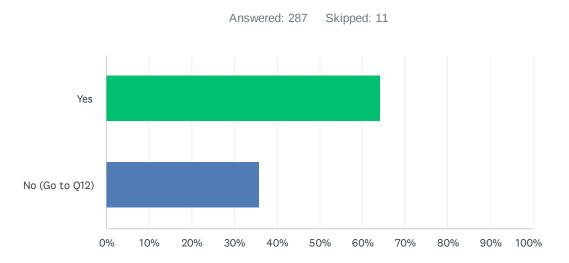
Answered: 229 Skipped: 69





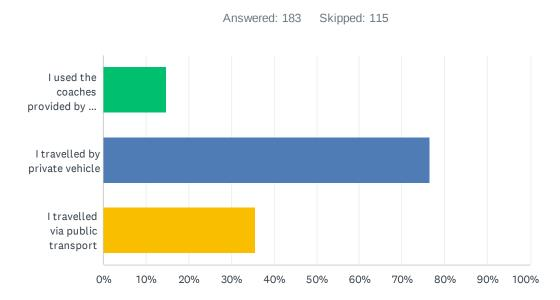
	1	2	3	4	5	TOTAL	WEIGHTED AVERAGE	
☆	44.54% 102	27.07% 62	20.96% 48	4.80% 11	2.62% 6	229		1.94

#### Q9 Did you attend an Away LCFC men's game last season?



ANSWER CHOICES	RESPONSES	
Yes	64.11%	184
No (Go to Q12)	35.89%	103
TOTAL		287

#### Q10 How did you travel to LCFC away matches? Tick all that apply.



ANSWER CHOICES	RESPONSES	
I used the coaches provided by the Club	14.75%	27
I travelled by private vehicle	76.50%	140
I travelled via public transport	35.52%	65
Total Respondents: 183		

# Q11 When you attended an Away Men's game last season, on a scale of 1 to 5 where 1 is 'poor' and 5 is 'excellent', rate your Away match day experience.

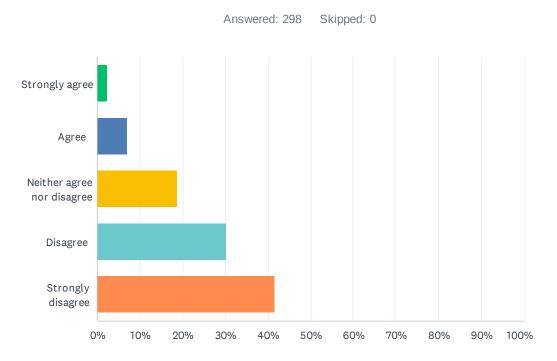
Answered: 185 Skipped: 113





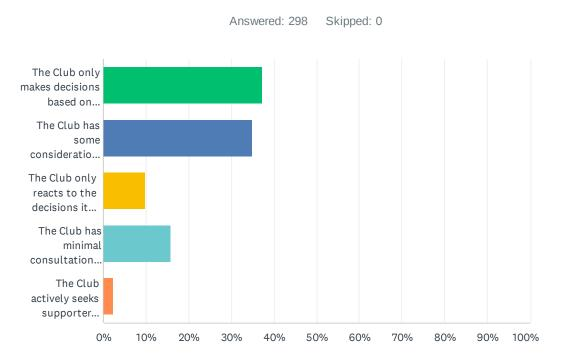
1	2	3	4	5	TOTAL	WEIGHTED AVERAGE	
\$ 1.08% 2	5.41% 10	30.27% 56	42.16% 78	21.08% 39	185		3.77

# Q12 "The Club leadership is actively involved in setting strategy and a culture of fan engagement and collaboration."



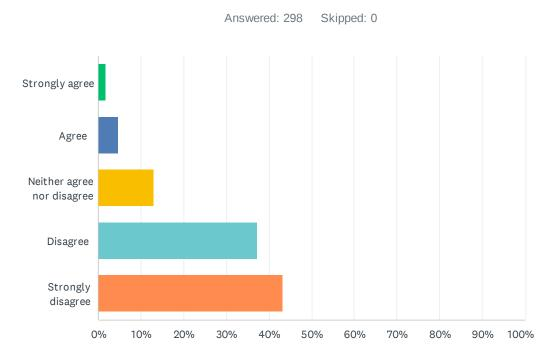
ANSWER CHOICES	RESPONSES
Strongly agree	2.35% 7
Agree	7.05% 21
Neither agree nor disagree	18.79% 56
Disagree	30.20% 90
Strongly disagree	41.61% 124
TOTAL	298

## Q13 Considering your answer to the previous question, select one of the following options that most closely reflects your reasoning.



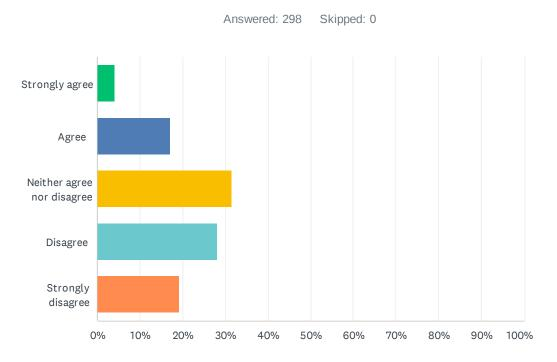
ANSWER CHOICES	RESPON	SES
The Club only makes decisions based on commercial advantage and not on how they might affect supporters	37.25%	111
The Club has some consideration for supporters, but this is out-weighed by commercial considerations	34.90%	104
The Club only reacts to the decisions it makes when supporter groups oppose them	9.73%	29
The Club has minimal consultation with supporter groups but rarely acts on feedback	15.77%	47
The Club actively seeks supporter consultation and feedback prior to taking decisions	2.35%	7
TOTAL		298

## Q14 "Decisions taken by the Club are transparent and the club shares information in a timely and accurate manner."



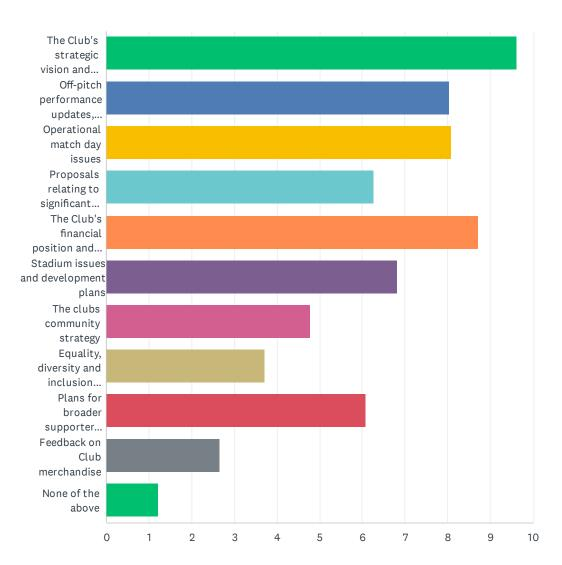
ANSWER CHOICES	RESPONSES
Strongly agree	1.68% 5
Agree	4.70% 14
Neither agree nor disagree	13.09% 39
Disagree	37.25% 111
Strongly disagree	43.29% 129
TOTAL	298

# Q15 "Leicester City is a family orientated club, this is demonstrated in its ethos and moral compass when making decisions."



ANSWER CHOICES	RESPONSES
Strongly agree	4.03% 12
Agree	17.11% 51
Neither agree nor disagree	31.54% 94
Disagree	28.19% 84
Strongly disagree	19.13% 57
TOTAL	298

# Q16 LCFC will be required to set-up a Fan Advisory Board (FAB) for the 24/25 season. Please rank the following issues that the FAB will consider in order of importance.

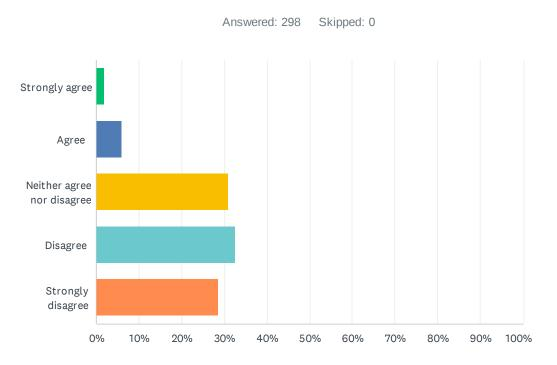


Answered: 298 Skipped: 0

#### Foxes Trust End of Season Survey 2024 for Non-Members

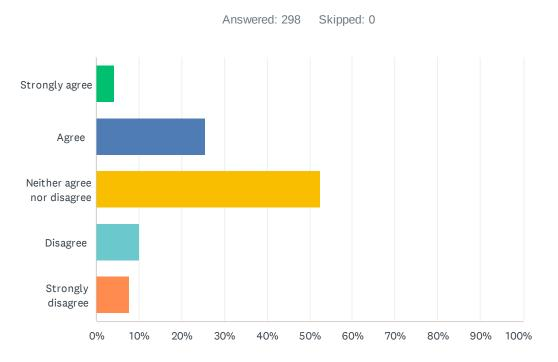
	1	2	3	4	5	6	7	8	9	10	11
The Club's strategic vision and objectives	39.26% 117	27.52% 82	13.42% 40	8.05% 24	4.03% 12	4.03% 12	2.35% 7	1.01% 3	0.34% 1	0.00% 0	0.00% 0
Off-pitch performance updates, priorities and plans	9.73% 29	20.13% 60	18.12% 54	14.77% 44	12.42% 37	11.07% 33	7.72% 23	3.69% 11	1.68% 5	0.67% 2	0.00% 0
Operational match day issues	7.38% 22	12.42% 37	26.17% 78	23.83% 71	13.09% 39	8.05% 24	4.03% 12	2.68% 8	2.35% 7	0.00% 0	0.00% 0
Proposals relating to significant changes to club heritage assets	2.35% 7	4.03% 12	6.71% 20	16.78% 50	15.44% 46	18.79% 56	15.77% 47	8.39% 25	8.39% 25	3.02% 9	0.34% 1
The Club's financial position and planning	24.16% 72	21.81% 65	11.74% 35	12.42% 37	16.11% 48	6.71% 20	3.36% 10	3.02% 9	0.34% 1	0.34% 1	0.00% 0
Stadium issues and development plans	2.35% 7	6.38% 19	12.08% 36	13.09% 39	20.81% 62	22.82% 68	12.42% 37	6.04% 18	3.36% 10	0.67% 2	0.00% 0
The clubs community strategy	0.67% 2	0.67% 2	1.68% 5	3.36% 10	4.70% 14	11.74% 35	31.21% 93	28.86% 86	13.09% 39	3.36% 10	0.67% 2
Equality, diversity and inclusion commitments	0.67% 2	0.67% 2	1.01% 3	1.34% 4	3.69% 11	7.05% 21	7.05% 21	28.86% 86	27.52% 82	15.10% 45	7.05% 21
Plans for broader supporter engagement	13.09% 39	6.04% 18	7.72% 23	5.70% 17	8.72% 26	8.05% 24	12.75% 38	8.72% 26	22.82% 68	6.04% 18	0.34% 1
Feedback on Club merchandise	0.00% 0	0.34% 1	1.34% 4	0.67% 2	1.01% 3	1.68% 5	2.68% 8	8.05% 24	18.12% 54	61.74% 184	4.36% 13
None of the above	0.34% 1	0.00% 0	0.00% 0	0.00% 0	0.00% 0	0.00% 0	0.67% 2	0.67% 2	2.01% 6	9.06% 27	87.25% 260

# Q17 "The Club has an effective strategy for attracting new or young supporters."



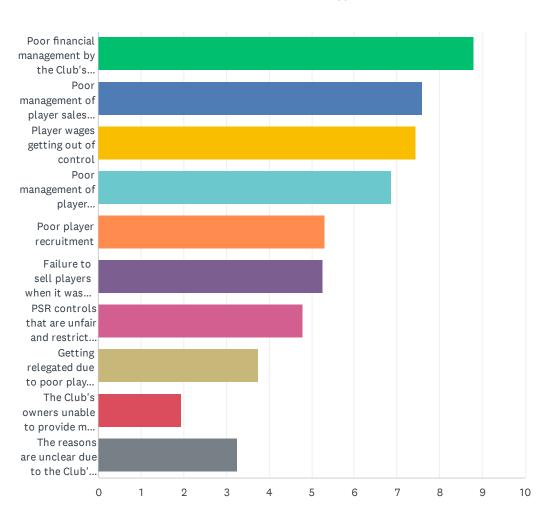
ANSWER CHOICES	RESPONSES
Strongly agree	2.01% 6
Agree	6.04% 18
Neither agree nor disagree	30.87% 92
Disagree	32.55% 97
Strongly disagree	28.52% 85
TOTAL	298

# Q18 "In partnership supporters, community and stakeholders, the Club is promoting diversity awareness and attracting a diverse range of fans reflecting the local population"



ANSWER CHOICES	RESPONSES
Strongly agree	4.36% 13
Agree	25.50% 76
Neither agree nor disagree	52.35% 156
Disagree	10.07% 30
Strongly disagree	7.72% 23
TOTAL	298

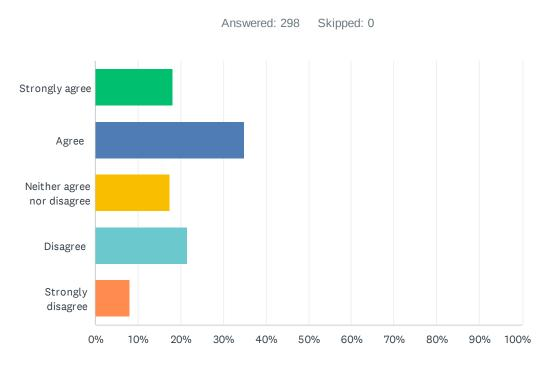
## Q19 Rank these statements in order of importance to illustrate your reasoning why you feel the above rules have been breached?



Answered: 298 Skipped: 0

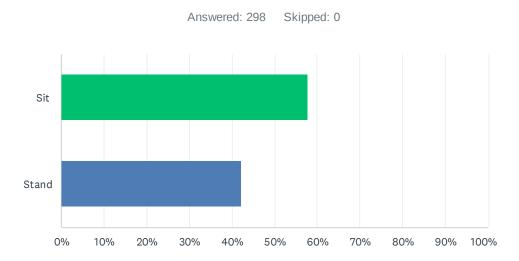
	1	2	3	4	5	6	7	8	9	10	TOTAL
Poor financial management by the Club's Directors	57.05% 170	17.79% 53	5.37% 16	5.70% 17	5.37% 16	3.69% 11	2.35% 7	2.01% 6	0.67% 2	0.00% 0	298
Poor management of player sales and transactions	6.04% 18	35.23% 105	19.80% 59	15.77% 47	10.40% 31	5.03% 15	3.02% 9	3.69% 11	1.01% 3	0.00% 0	298
Player wages getting out of control	5.37% 16	18.12% 54	36.24% 108	18.46% 55	9.06% 27	5.70% 17	4.70% 14	2.01% 6	0.34% 1	0.00% 0	298
Poor management of player contracts	2.01% 6	10.74% 32	18.46% 55	32.55% 97	20.47% 61	9.73% 29	4.36% 13	1.34% 4	0.34% 1	0.00%	298
Poor player recruitment	1.01% 3	3.36% 10	6.04% 18	6.38% 19	29.53% 88	22.82% 68	17.11% 51	10.07% 30	3.69% 11	0.00% 0	298
Failure to sell players when it was necessary	1.34% 4	2.68% 8	6.04% 18	12.75% 38	14.09% 42	33.89% 101	15.44% 46	8.39% 25	5.03% 15	0.34% 1	298
PSR controls that are unfair and restrict ambition	13.09% 39	5.03% 15	3.02% 9	2.01% 6	5.70% 17	9.06% 27	24.83% 74	17.45% 52	13.42% 40	6.38% 19	298
Getting relegated due to poor player performance	1.68% 5	3.69% 11	1.01% 3	3.36% 10	4.36% 13	6.38% 19	19.80% 59	40.94% 122	14.77% 44	4.03% 12	298
The Club's owners unable to provide more financial backing	0.00% 0	1.01% 3	0.34%	0.67% 2	0.34% 1	0.67% 2	4.03% 12	8.05% 24	45.97% 137	38.93% 116	298
The reasons are unclear due to the Club's failure to reveal how and why this occurred	12.42% 37	2.35% 7	3.69% 11	2.35% 7	0.67% 2	3.02% 9	4.36% 13	6.04% 18	14.77% 44	50.34% 150	298

## Q20 I am concerned that the Club's financial situation is threatening its future existence.



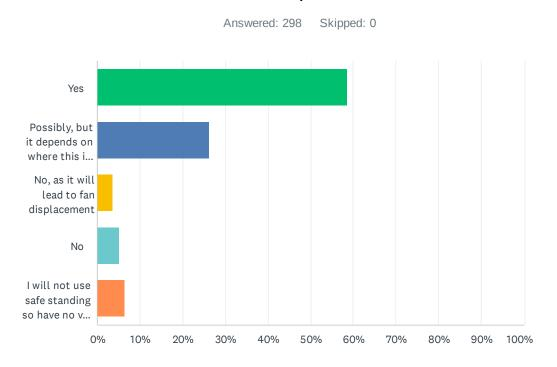
ANSWER CHOICES	RESPONSES
Strongly agree	18.12% 54
Agree	34.90% 104
Neither agree nor disagree	17.45% 52
Disagree	21.48% 64
Strongly disagree	8.05% 24
TOTAL	298

#### Q21 If you had a choice, would you prefer to sit or stand at Home games?



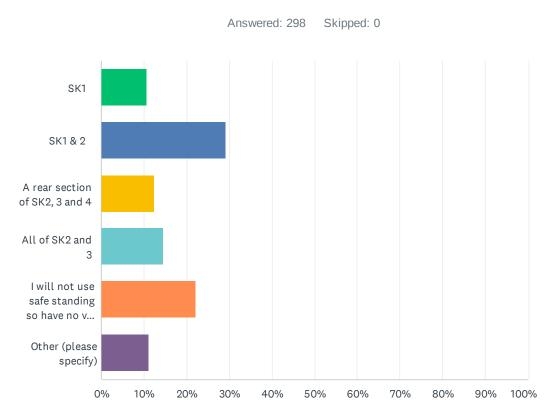
ANSWER CHOICES	RESPONSES	
Sit	57.72%	172
Stand	42.28%	126
TOTAL		298

## Q22 Should the Club be introducing safe standing prior to any stadium redevelopment?



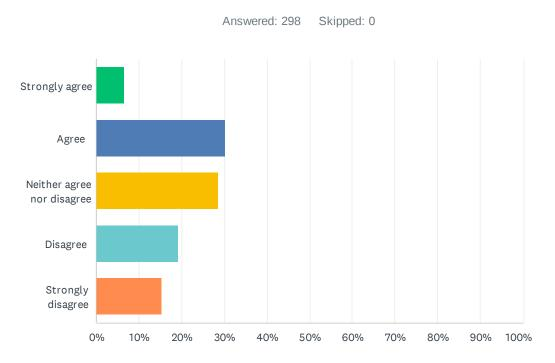
ANSWER CHOICES	RESPONSES	
Yes	58.72%	175
Possibly, but it depends on where this is located	26.17%	78
No, as it will lead to fan displacement	3.69%	11
No	5.03%	15
I will not use safe standing so have no view on this	6.38%	19
TOTAL		298

## Q23 If safe standing were introduced, in which section(s) of the ground should it be located?



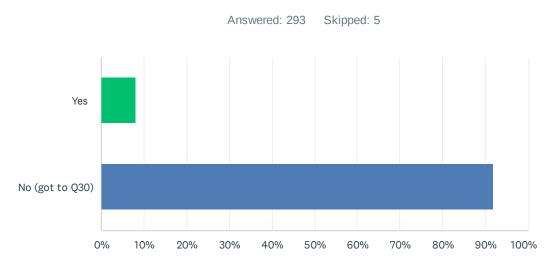
ANSWER CHOICES	RESPONSES	
SK1	10.74%	32
SK1 & 2	29.19%	87
A rear section of SK2, 3 and 4	12.42%	37
All of SK2 and 3	14.43%	43
I will not use safe standing so have no view on this	22.15%	66
Other (please specify)	11.07%	33
TOTAL		298

# Q24 "The KP Stadium and its surroundings adequately celebrate the Club's identity, proud achievements and heritage."



ANSWER CHOICES	RESPONSES
Strongly agree	6.71% 20
Agree	30.20% 90
Neither agree nor disagree	28.52% 85
Disagree	19.13% 57
Strongly disagree	15.44% 46
TOTAL	298

#### Q25 Did you attend a Home LCWFC game last season?



ANSWER CHOICES	RESPONSES	
Yes	8.19%	24
No (got to Q30)	91.81%	269
TOTAL		293

# Q26 When you attended a LCWFC Home game last season, on a scale of 1 to 5 where 1 is 'poor' and 5 is 'excellent', rate your Home match day experience.

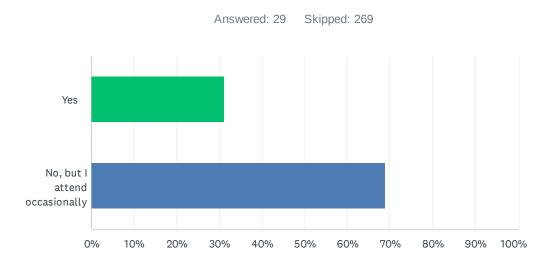
Answered: 24 Skipped: 274





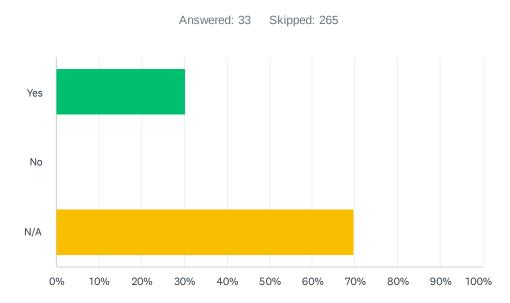
	1	2	3	4	5	TOTAL	WEIGHTED AVERAGE	
☆	0.00% 0	20.83% 5	25.00% 6	33.33% 8	20.83% 5	24		3.54

#### Q27 Did you have a season ticket for LCWFC last season?

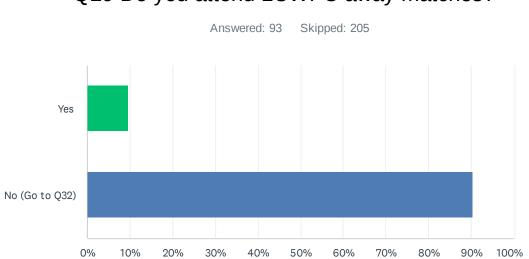


ANSWER CHOICES	RESPONSES	
Yes	31.03%	9
No, but I attend occasionally	68.97%	20
TOTAL		29

#### Q28 Are you renewing your season ticket next season?



ANSWER CHOICES	RESPONSES	
Yes	30.30%	10
No	0.00%	0
N/A	69.70%	23
TOTAL		33



ANSWER CHOICES	RESPONSES	
Yes	9.68%	9
No (Go to Q32)	90.32%	84
TOTAL		93

### Q29 Do you attend LCWFC away matches?

# Q30 When you attended a LCWFC Away game last season, on a scale of 1 to 5 where 1 is 'poor' and 5 is 'excellent', rate your Away match day experience.

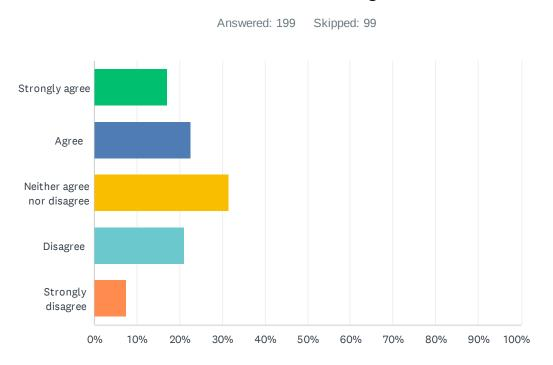
Answered: 14 Skipped: 284





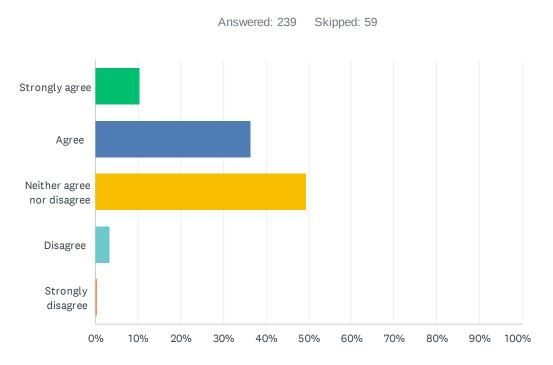
	1	2	3	4	5	TOTAL	WEIGHTED AVERAGE	
☆	7.14% 1	7.14% 1	35.71% 5	28.57% 4	21.43% 3	14		3.50

# Q31 "LCWFC should be a separate entity from LCFC and have clearly demarcated funding."

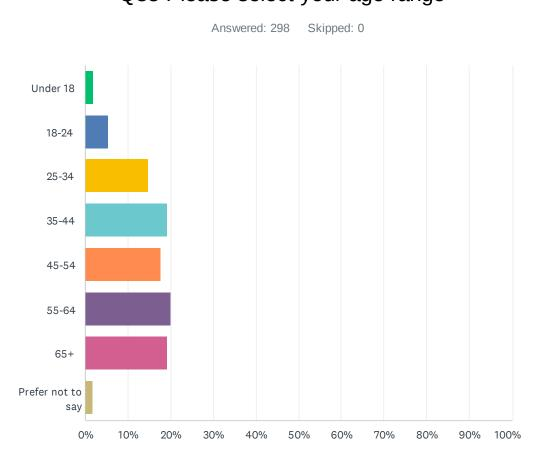


ANSWER CHOICES	RESPONSES
Strongly agree	17.09% 34
Agree	22.61% 45
Neither agree nor disagree	31.66% 63
Disagree	21.11% 42
Strongly disagree	7.54% 15
TOTAL	199

# Q32 "LCWFC actively encourage girls, young women, families and other LCFC supporters to attend matches."

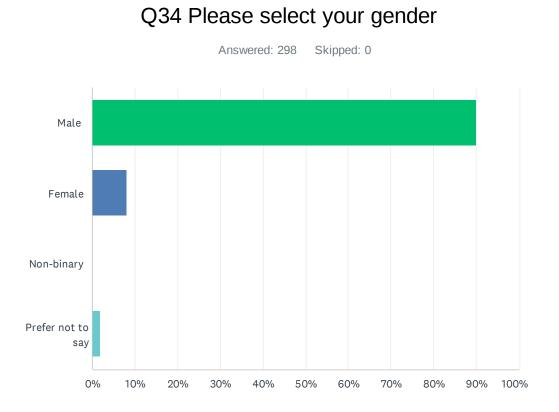


ANSWER CHOICES	RESPONSES	
Strongly agree	10.46% 2	5
Agree	36.40% 8	7
Neither agree nor disagree	49.37% 11	.8
Disagree	3.35%	8
Strongly disagree	0.42%	1
TOTAL	23	9

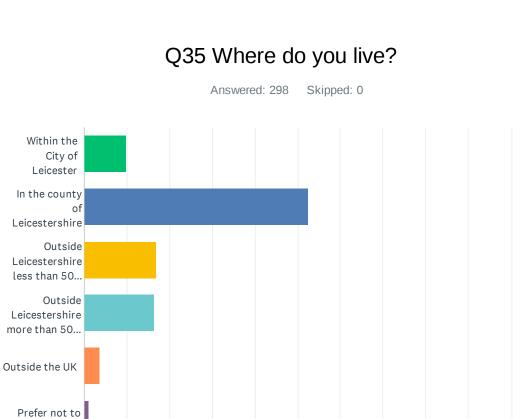


ANSWER CHOICES	RESPONSES	
Under 18	2.01%	6
18-24	5.37%	16
25-34	14.77%	44
35-44	19.13%	57
45-54	17.79%	53
55-64	20.13%	60
65+	19.13%	57
Prefer not to say	1.68%	5
TOTAL		298

## Q33 Please select your age range



ANSWER CHOICES	RESPONSES	
Male	89.93%	268
Female	8.05%	24
Non-binary	0.00%	0
Prefer not to say	2.01%	6
TOTAL		298



say

0%

10%

20%

30%

40%

50%

60%

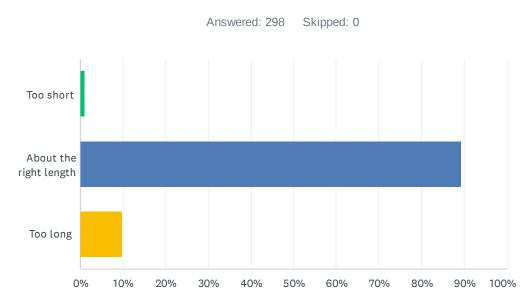
70%

80%

ANSWER CHOICES	RESPONSES	
Within the City of Leicester	9.73%	29
In the county of Leicestershire	52.35%	156
Outside Leicestershire less than 50 miles from the city	16.78%	50
Outside Leicestershire more than 50 miles from the city	16.44%	49
Outside the UK	3.69%	11
Prefer not to say	1.01%	3
TOTAL		298

90% 100%

#### Q36 How do you feel about the length of this survey?



ANSWER CHOICES	RESPONSES
Too short	1.01% 3
About the right length	89.26% 266
Too long	9.73% 29
TOTAL	298