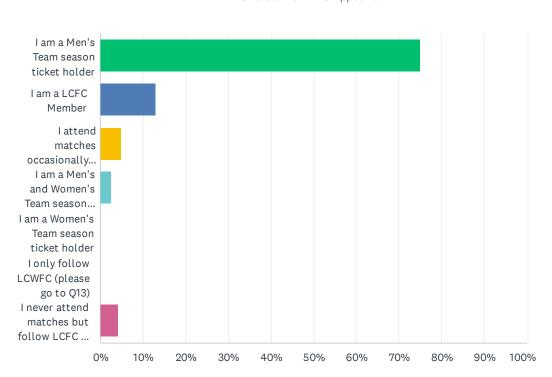
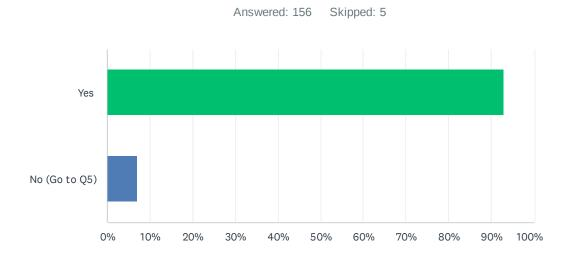
Q1 Please indicate your supporter status with LCFC.

Answered: 161 Skipped: 0



ANSWER CHOICES						
I am a Men's Team season ticket holder	75.16%	121				
I am a LCFC Member	13.04%	21				
I attend matches occasionally when general sale tickets are available	4.97%	8				
I am a Men's and Women's Team season ticket holder	2.48%	4				
I am a Women's Team season ticket holder	0.00%	0				
I only follow LCWFC (please go to Q13)	0.00%	0				
I never attend matches but follow LCFC via TV and radio broadcasts and other media (please go to Q11)	4.35%	7				
TOTAL		161				

Q2 Did you attend a Home LCFC men's game last season?



ANSWER CHOICES	RESPONSES	
Yes	92.95%	145
No (Go to Q5)	7.05%	11
TOTAL		156

Q3 If you attended a Home Men's game last season, on a scale of 1 to 5 where 1 is 'poor' and 5 is 'excellent', rate your Home match day experience.

Answered: 145 Skipped: 16





	1	2	3	4	5	TOTAL	WEIGHTED AVERAGE	
☆	6.21% 9	12.41% 18	38.62% 56	32.41% 47	10.34% 15	145		3.28

Q4 When you attended a Home game last season, on a scale of 1 to 5 where 1 is 'poor' and 5 is 'excellent', how would you rate the atmosphere at the KP last season?

Answered: 144 Skipped: 17

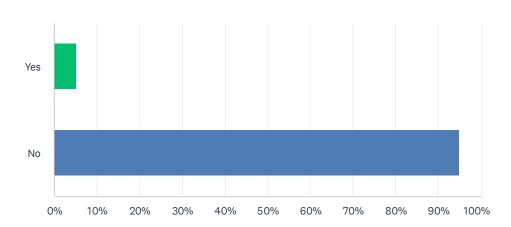




	1	2	3	4	5	TOTAL	WEIGHTED AVERAGE	
☆	6.94% 10	29.17% 42	40.97% 59	20.83% 30	2.08%	144		2.82

Q5 Are you a supporter with a Disability?





ANSWER CHOICES	RESPONSES	
Yes	5.13%	8
No	94.87%	148
TOTAL		156

Q6 If you have a disability, on a Scale of 1 to 5 where 1 is 'poor' and 5 is 'excellent', rate your experience of the Club catering for your specific needs.

Answered: 9 Skipped: 152





	1	2	3	4	5	TOTAL	WEIGHTED AVERAGE	
☆	0.00%	0.00%	22.22% 2	33.33% 3	44.44% 4	9		4.22

Q7 If you used the food and drink concessions at the King Power last season, on a Scale of 1 to 5 where 1 is 'poor' and 5 is 'excellent', rate your catering experience.

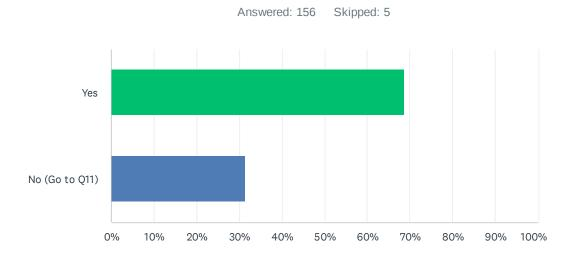
Answered: 101 Skipped: 60





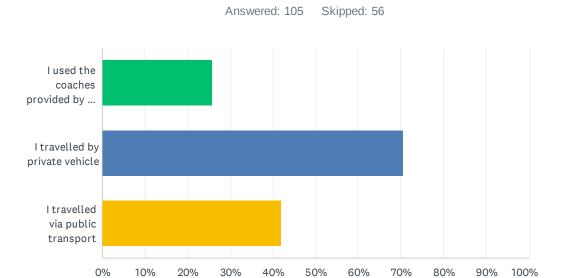
	1	2	3	4	5	TOTAL	WEIGHTED AVERAGE	
☆	41.58% 42	31.68% 32	20.79% 21	3.96% 4	1.98% 2	101		1.93

Q8 Did you attend an Away LCFC men's game last season?



ANSWER CHOICES	RESPONSES	
Yes	68.59%	107
No (Go to Q11)	31.41%	49
TOTAL		156

Q9 How did you travel to LCFC away matches? Tick all that apply.



ANSWER CHOICES	RESPONSES	
I used the coaches provided by the Club	25.71%	27
I travelled by private vehicle	70.48%	74
I travelled via public transport	41.90%	44
Total Respondents: 105		

Q10 When you attended an Away Men's game last season, on a scale of 1 to 5 where 1 is 'poor' and 5 is 'excellent', rate your Away match day experience.

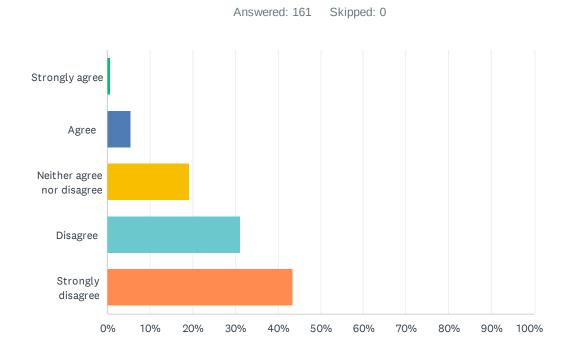
Answered: 106 Skipped: 55





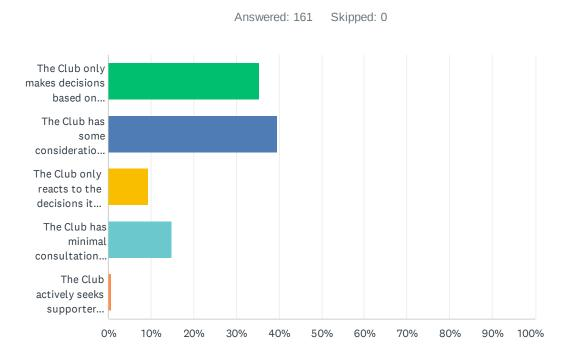
	1	2	3	4	5	TOTAL	WEIGHTED AVERAGE	
☆	0.00%	6.60% 7	29.25% 31	46.23% 49	17.92% 19	106		3.75

Q11 "The Club leadership is actively involved in setting strategy and a culture of fan engagement and collaboration."



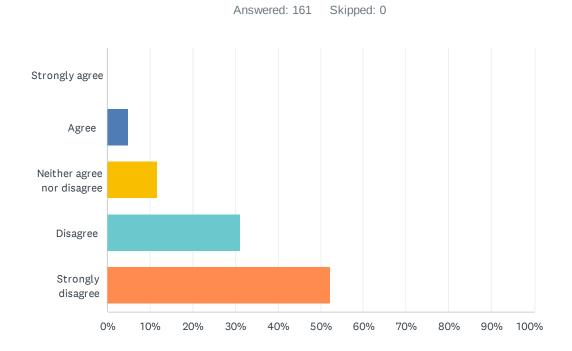
ANSWER CHOICES	RESPONSES
Strongly agree	0.62% 1
Agree	5.59% 9
Neither agree nor disagree	19.25% 31
Disagree	31.06% 50
Strongly disagree	43.48% 70
TOTAL	161

Q12 Considering your answer to the previous question, select one of the following options that most closely reflects your reasoning.



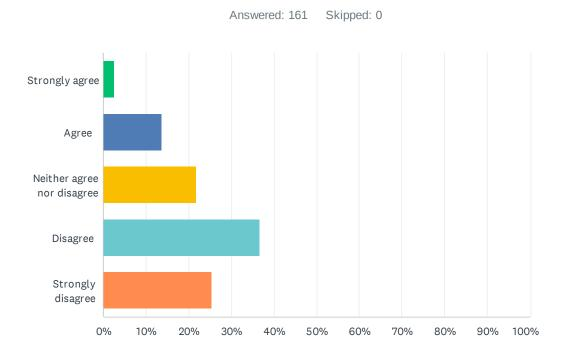
ANSWER CHOICES					
The Club only makes decisions based on commercial advantage and not on how they might affect supporters	35.40%	57			
The Club has some consideration for supporters, but this is out-weighed by commercial considerations	39.75%	64			
The Club only reacts to the decisions it makes when supporter groups oppose them	9.32%	15			
The Club has minimal consultation with supporter groups but rarely acts on feedback	14.91%	24			
The Club actively seeks supporter consultation and feedback prior to taking decisions	0.62%	1			
TOTAL		161			

Q13 "Decisions taken by the Club are transparent and the club shares information in a timely and accurate manner."



ANSWER CHOICES	RESPONSES
Strongly agree	0.00%
Agree	4.97% 8
Neither agree nor disagree	11.80% 19
Disagree	31.06% 50
Strongly disagree	52.17% 84
TOTAL	161

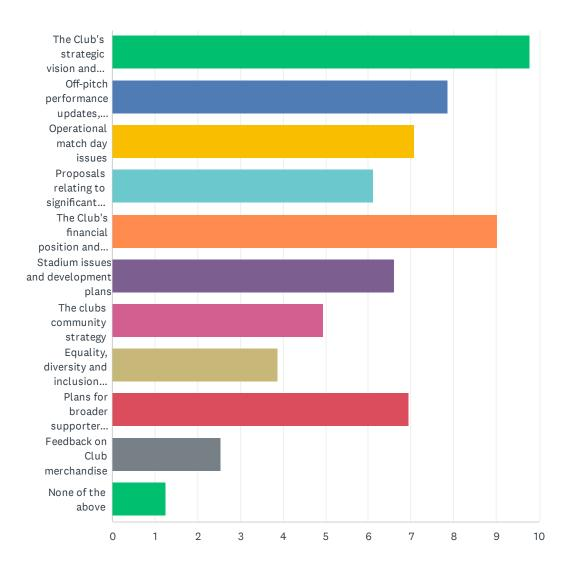
Q14 "Leicester City is a family orientated club, this is demonstrated in its ethos and moral compass when making decisions."



ANSWER CHOICES	RESPONSES
Strongly agree	2.48% 4
Agree	13.66% 22
Neither agree nor disagree	21.74% 35
Disagree	36.65% 59
Strongly disagree	25.47% 41
TOTAL	161

Q15 LCFC will be required to set-up a Fan Advisory Board (FAB) for the 24/25 season. Please rank the following issues that the FAB will consider in order of importance.

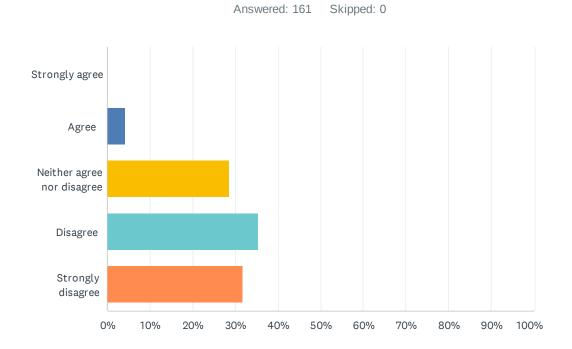




Foxes Trust End of Season Survey 2024 for Members

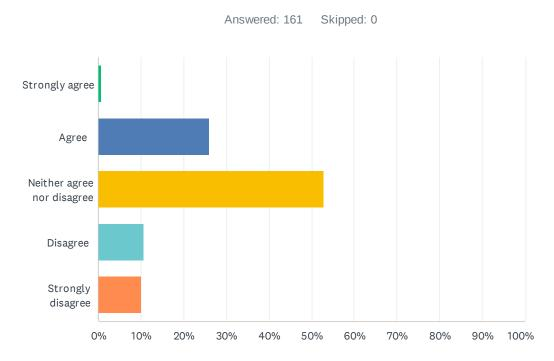
	1	2	3	4	5	6	7	8	9	10	11
The Club's strategic vision and objectives	49.69% 80	20.50%	11.18% 18	7.45% 12	4.97% 8	1.86%	2.48%	1.86%	0.00%	0.00%	0.00%
Off-pitch performance updates, priorities and plans	4.35% 7	19.25% 31	20.50%	14.29% 23	18.01% 29	12.42% 20	5.59% 9	3.73%	0.62%	1.24% 2	0.00%
Operational match day issues	4.97% 8	9.94% 16	11.80% 19	19.25% 31	16.15% 26	13.04% 21	10.56% 17	6.21%	7.45% 12	0.62%	0.00%
Proposals relating to significant changes to club heritage assets	2.48%	1.24%	9.94% 16	18.63% 30	12.42% 20	11.18% 18	18.63% 30	12.42% 20	9.94% 16	3.11%	0.00%
The Club's financial position and planning	21.74% 35	29.19% 47	19.25% 31	8.07% 13	11.80% 19	4.35% 7	3.73%	0.62%	1.24%	0.00%	0.00%
Stadium issues and development plans	1.86%	3.11%	11.18%	17.39% 28	16.77% 27	21.74% 35	14.29% 23	9.32% 15	3.11%	1.24%	0.00%
The clubs community strategy	0.62%	1.24%	1.86%	4.35% 7	6.83% 11	13.66% 22	24.84% 40	31.68% 51	13.04% 21	1.86%	0.00%
Equality, diversity and inclusion commitments	0.62%	1.24%	1.24%	2.48%	4.35% 7	7.45% 12	6.83% 11	22.36% 36	34.16% 55	16.15% 26	3.11%
Plans for broader supporter engagement	11.80% 19	14.29% 23	13.04% 21	6.83% 11	8.70% 14	11.18% 18	8.07% 13	6.83% 11	16.15% 26	3.11%	0.00%
Feedback on Club merchandise	0.00%	0.00%	0.00%	1.24%	0.00%	3.11%	4.97% 8	4.97% 8	13.04% 21	67.70% 109	4.97% 8
None of the above	1.86% 3	0.00%	0.00%	0.00%	0.00%	0.00%	0.00%	0.00%	1.24% 2	4.97% 8	91.93% 148

Q16 "The Club has an effective strategy for attracting new or young supporters."



ANSWER CHOICES	RESPONSES	
Strongly agree	0.00%	0
Agree	4.35%	7
Neither agree nor disagree	28.57%	46
Disagree	35.40%	57
Strongly disagree	31.68%	51
TOTAL		161

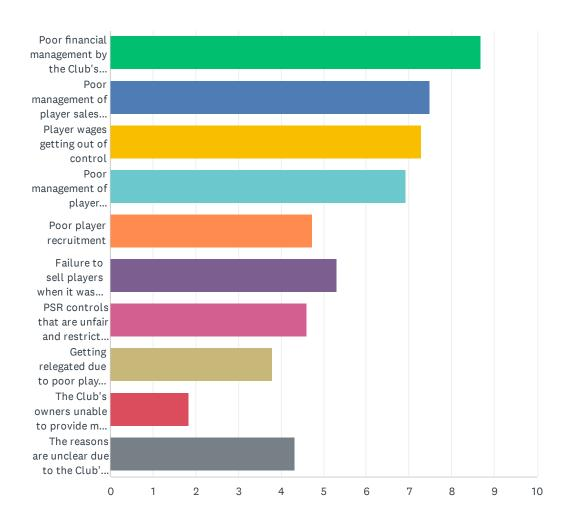
Q17 "In partnership supporters, community and stakeholders, the Club is promoting diversity awareness and attracting a diverse range of fans reflecting the local population"



ANSWER CHOICES	RESPONSES
Strongly agree	0.62%
Agree	26.09% 42
Neither agree nor disagree	52.80% 85
Disagree	10.56% 17
Strongly disagree	9.94% 16
TOTAL	161

Q18 Rank these statements in order of importance to illustrate your reasoning why you feel the above rules have been breached?

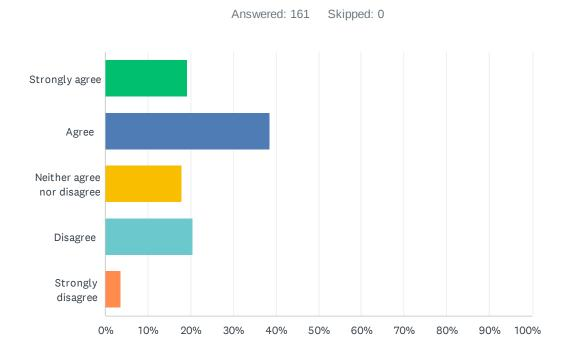




Foxes Trust End of Season Survey 2024 for Members

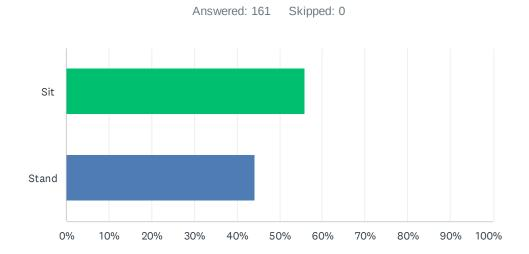
	1	2	3	4	5	6	7	8	9	10	TOTAL
Poor financial management by the Club's Directors	49.69% 80	19.88% 32	11.80% 19	4.97% 8	5.59% 9	1.24% 2	3.73% 6	2.48%	0.62%	0.00%	161
Poor management of player sales and transactions	6.21%	27.95% 45	20.50%	21.12% 34	9.94% 16	8.70% 14	3.73%	1.24%	0.62%	0.00%	161
Player wages getting out of control	7.45% 12	16.15% 26	32.30% 52	17.39% 28	8.70% 14	10.56% 17	4.97% 8	0.62%	1.86%	0.00%	161
Poor management of player contracts	2.48%	11.18% 18	22.36% 36	31.06% 50	17.39% 28	8.07% 13	5.59% 9	1.86%	0.00%	0.00%	161
Poor player recruitment	0.00%	1.86%	3.11%	4.35% 7	22.98% 37	23.60% 38	19.25% 31	18.63% 30	5.59% 9	0.62%	161
Failure to sell players when it was necessary	0.00%	6.83%	2.48%	10.56% 17	22.98% 37	26.09% 42	19.25% 31	6.21%	5.59%	0.00%	161
PSR controls that are unfair and restrict ambition	12.42% 20	7.45% 12	1.24%	1.86%	3.11%	7.45% 12	20.50%	24.84% 40	13.66%	7.45% 12	161
Getting relegated due to poor player performance	0.00%	3.11% 5	3.11%	4.97% 8	6.83%	9.32% 15	15.53% 25	30.43% 49	23.60%	3.11%	161
The Club's owners unable to provide more financial backing	0.00%	1.86%	0.00%	0.62%	0.00%	0.62%	3.11% 5	5.59% 9	40.99% 66	47.20% 76	161
The reasons are unclear due to the Club's failure to reveal how and why this occurred	21.74% 35	3.73% 6	3.11%	3.11%	2.48%	4.35% 7	4.35% 7	8.07% 13	7.45% 12	41.61% 67	161

Q19 I am concerned that the Club's financial situation is threatening its future existence.



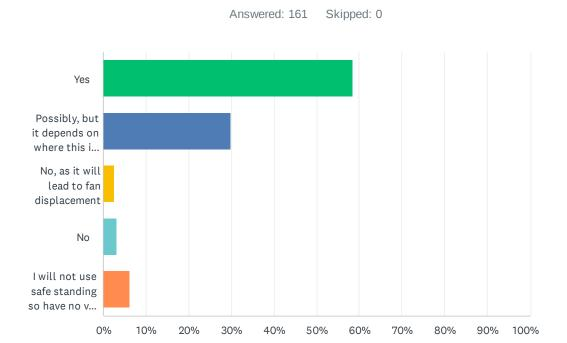
ANSWER CHOICES	RESPONSES
Strongly agree	19.25% 31
Agree	38.51% 62
Neither agree nor disagree	18.01% 29
Disagree	20.50% 33
Strongly disagree	3.73%
TOTAL	161

Q20 If you had a choice, would you prefer to sit or stand at Home games?



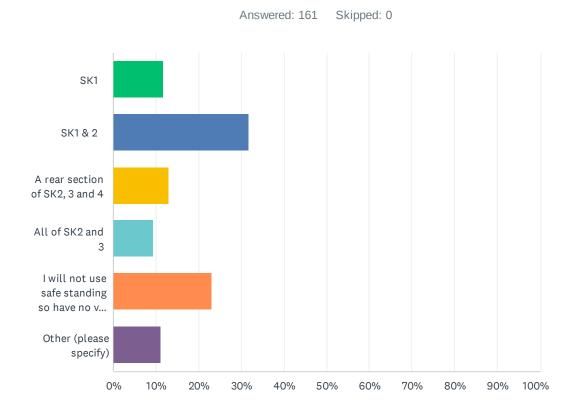
ANSWER CHOICES	RESPONSES	
Sit	55.90%	90
Stand	44.10%	71
TOTAL		161

Q21 Should the Club be introducing safe standing prior to any stadium redevelopment?



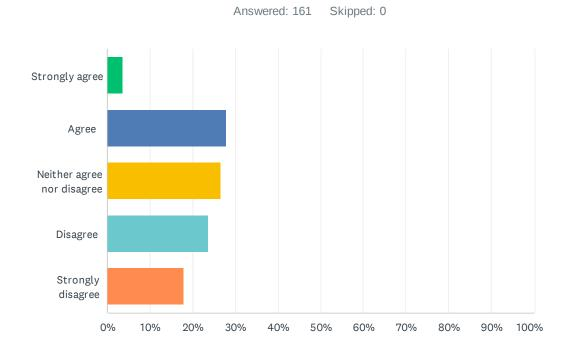
ANSWER CHOICES	RESPONSES	
Yes	58.39%	94
Possibly, but it depends on where this is located	29.81%	48
No, as it will lead to fan displacement	2.48%	4
No	3.11%	5
I will not use safe standing so have no view on this	6.21%	10
TOTAL		161

Q22 If safe standing were introduced, in which section(s) of the ground should it be located?



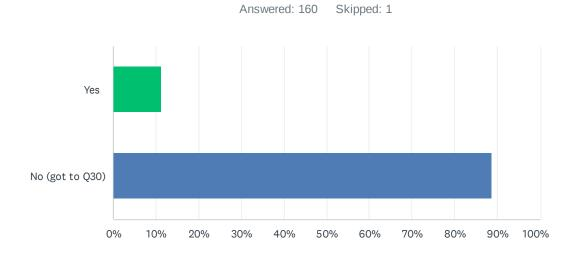
ANSWER CHOICES	RESPONSES	
SK1	11.80%	19
SK1 & 2	31.68%	51
A rear section of SK2, 3 and 4	13.04%	21
All of SK2 and 3	9.32%	15
I will not use safe standing so have no view on this	22.98%	37
Other (please specify)	11.18%	18
TOTAL		161

Q23 "The KP Stadium and its surroundings adequately celebrate the Club's identity, proud achievements and heritage."



ANSWER CHOICES	RESPONSES	
Strongly agree	3.73%	6
Agree	27.95%	45
Neither agree nor disagree	26.71%	43
Disagree	23.60%	38
Strongly disagree	18.01%	29
TOTAL		161

Q24 Did you attend a Home LCWFC game last season?



ANSWER CHOICES	RESPONSES	
Yes	11.25%	18
No (got to Q30)	88.75%	142
TOTAL		160

Q25 When you attended a LCWFC Home game last season, on a scale of 1 to 5 where 1 is 'poor' and 5 is 'excellent', rate your Home match day experience.

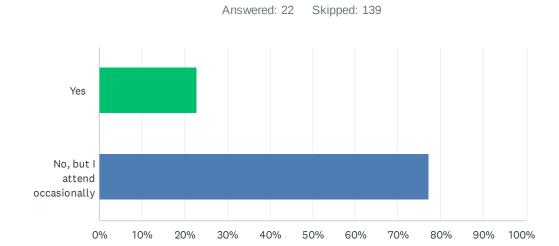
Answered: 18 Skipped: 143





	1	2	3	4	5	TOTAL	WEIGHTED AVERAGE	
☆	5.56% 1	16.67% 3	33.33% 6	22.22% 4	22.22% 4	18		3.39

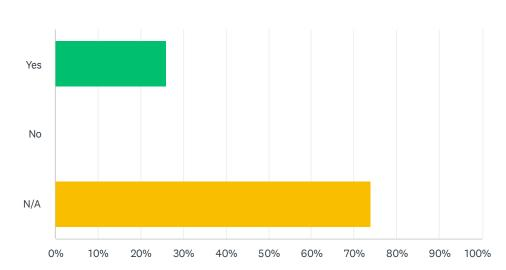
Q26 Did you have a season ticket for LCWFC last season?



ANSWER CHOICES	RESPONSES	
Yes	22.73%	5
No, but I attend occasionally	77.27%	17
TOTAL		22

Q27 Are you renewing your season ticket next season?

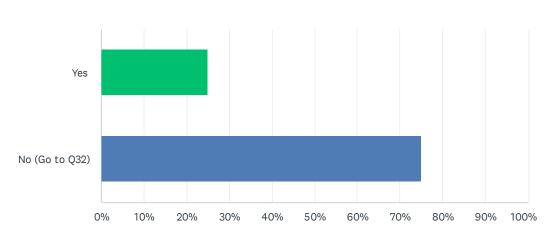




ANSWER CHOICES	RESPONSES	
Yes	26.09%	6
No	0.00%	0
N/A	73.91%	17
TOTAL		23

Q28 Do you attend LCWFC away matches?





ANSWER CHOICES	RESPONSES	
Yes	25.00%	6
No (Go to Q32)	75.00%	18
TOTAL		24

Q29 When you attended a LCWFC Away game last season, on a scale of 1 to 5 where 1 is 'poor' and 5 is 'excellent', rate your Away match day experience.

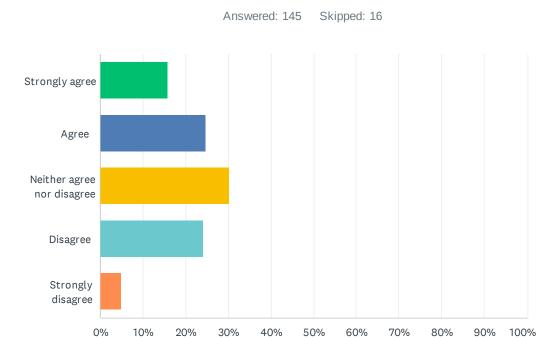
Answered: 6 Skipped: 155





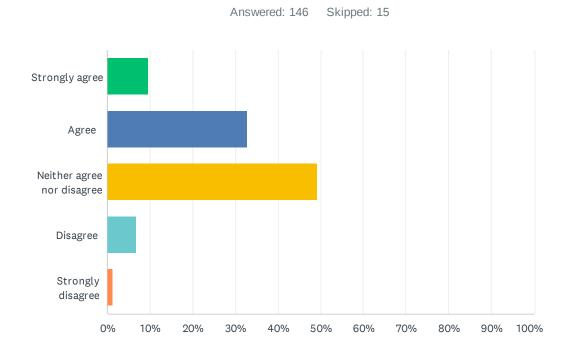
	1	2	3	4	5	TOTAL	WEIGHTED AVERAGE	
☆	0.00%	0.00%	16.67% 1	50.00% 3	33.33%	6		4.17

Q30 "LCWFC should be a separate entity from LCFC and have clearly demarcated funding."



ANSWER CHOICES	RESPONSES		
Strongly agree	15.86% 23		
Agree	24.83% 36		
Neither agree nor disagree	30.34% 44		
Disagree	24.14% 35		
Strongly disagree	4.83% 7		
TOTAL	145		

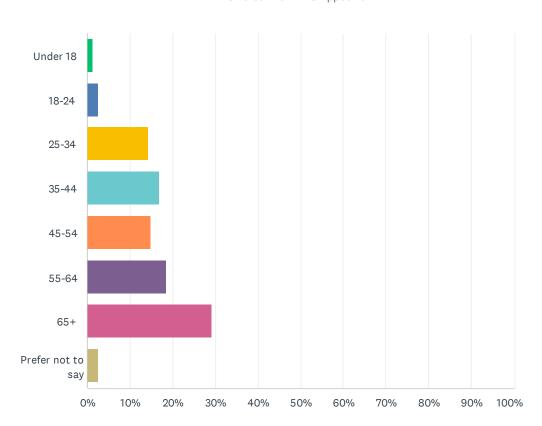
Q31 "LCWFC actively encourage girls, young women, families and other LCFC supporters to attend matches."



ANSWER CHOICES	RESPONSES	
Strongly agree	9.59%	14
Agree	32.88%	48
Neither agree nor disagree	49.32%	72
Disagree	6.85%	10
Strongly disagree	1.37%	2
TOTAL		146

Q32 Please select your age range

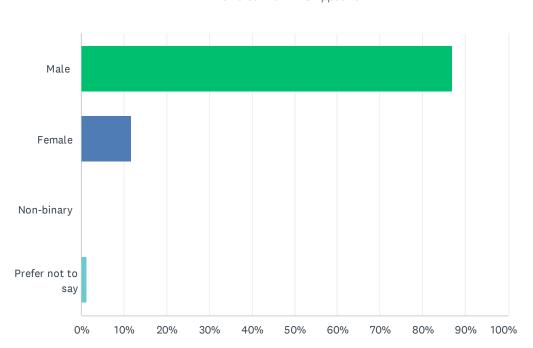
Answered: 161 Skipped: 0



ANSWER CHOICES	RESPONSES	
Under 18	1.24%	2
18-24	2.48%	4
25-34	14.29%	23
35-44	16.77%	27
45-54	14.91%	24
55-64	18.63%	30
65+	29.19%	47
Prefer not to say	2.48%	4
TOTAL		161

Q33 Please select your gender

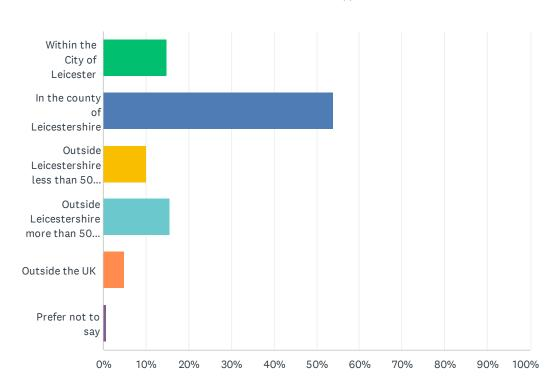




ANSWER CHOICES	RESPONSES	
Male	86.96%	140
Female	11.80%	19
Non-binary	0.00%	0
Prefer not to say	1.24%	2
TOTAL		161

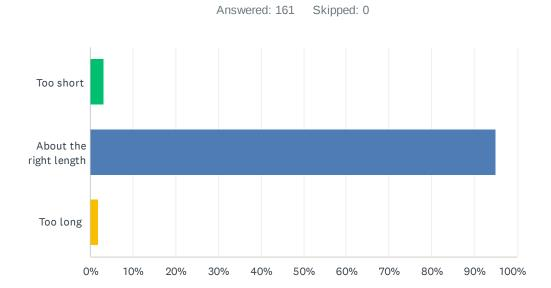
Q34 Where do you live?

Answered: 161 Skipped: 0



ANSWER CHOICES	RESPONSES	
Within the City of Leicester	14.91%	24
In the county of Leicestershire	54.04%	87
Outside Leicestershire less than 50 miles from the city	9.94%	16
Outside Leicestershire more than 50 miles from the city	15.53%	25
Outside the UK	4.97%	8
Prefer not to say	0.62%	1
TOTAL		161

Q35 How do you feel about the length of this survey?



ANSWER CHOICES	RESPONSES
Too short	3.11% 5
About the right length	95.03% 153
Too long	1.86% 3
TOTAL	161